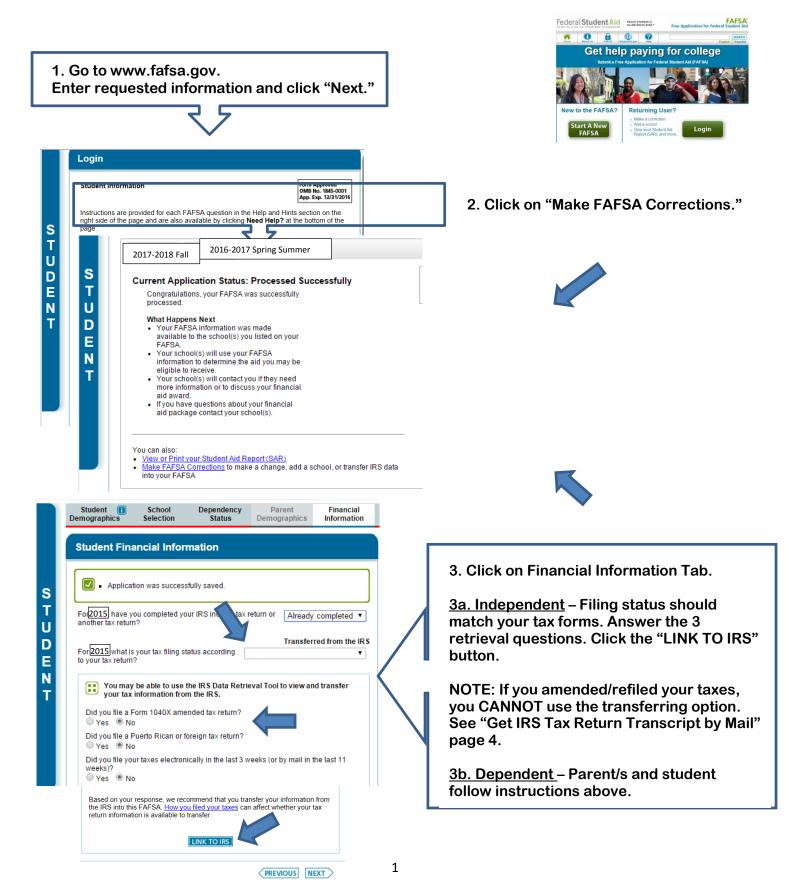
IRS Data Retrieval Tool

IRS data is available 2-3 weeks after electronically filing your taxes



4. Answer "OK" to the IRS disclaimers.

ァ

Leaving FAFSA on the Web

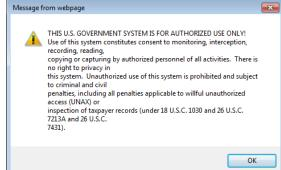
You are now leaving FAFSA on the Web and will be transferred to the IRS Web site to access your IRS tax information. Your FAFSA information will be saved.

Your saved FAFSA will automatically open either when you transfer your information from the IRS or choose to return to FAFSA on the Web from the IRS Web site. If you do not transfer your information or choose not to return to FAFSA on the Web from the IRS Web site, you will have to log in to open your saved FAFSA.

Click OK to continue. Otherwise, click Cancel

If you have any questions or problems using this tool, view available Help options for assistance.

CANCEL



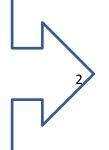


ee our <u>Privacy Notice</u> regarding our request for your personal i nter the following information from your 20	
irst Name *	5. You are now on
Social Security Number *	the IRS website.
Date of Birth *	⁰⁵ Enter the
Filing Status * 😧	Sir
Address - Must match your 2014 Federal acome Tax Return.	🚽 requested
Street Address *	information
P.O. Box (Required if entered on your tax return) 😨	exactly as it
Apt. Number (Required if entered in your tax return)	exactly as it
Country *	🕂 appears on your
City, Town or Post Office *	📲 tax return.
State/U.S. Territory *	
ZIP Code *	611
elect the button below to exit the IRS system and	Click "Submit."



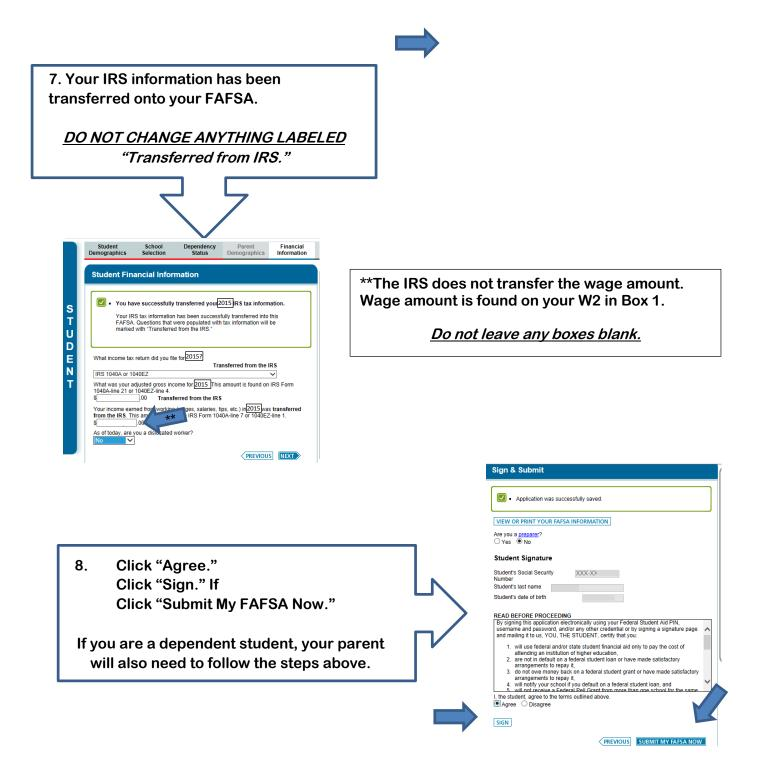
6. If the IRS is able to validate your identity, your IRS tax information will display.

Click the "Transfer My Tax Information into the FAFSA" box and the "Transfer Now" buttons.



	My Tax Information	FAFSA Question Numbers 😨
Tax Year	2015	
Name(s)		
Social Security Number	***_*	
Filing Status	Single	Question 34 on the FAFSA
Type of Tax Return Filed		Question 33 on the FAFSA
Adjusted Gross Income		Question 36 on the FAFSA
Income Earned From Work 😯		Question 39 on the FAFSA
Income Tax		Question 37 on the FAFSA
IRS Exemptions		Question 38 on the FAFSA
Education Credits	\$0	Question 44a on the FAFSA
IRA Deductions and Payments	\$0	Question 45b on the FAFSA
Tax-Exempt Interest Income	\$0	Question 45d on the FAFSA
Untaxed IRA Distributions	\$0	Question 45e on the FAFSA

The information below is your tax information that will help you answer some of the questions on the FAFSA

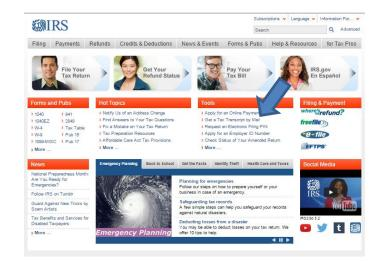


- You will receive an email notice from the FAFSA processing center when your record has been processed.
- Black Hawk College will receive your record within 2 weeks.
- IMPORTANT! You will need to check your BHC email for details.

YOU ARE DONE!

Get IRS Tax Return Transcript by Mail





Welcome to Get Transcript

You can get various <u>transcript types</u> online or through the mail. The method you used to file your return and whether you have a refund or balance due, affects when a <u>current year transcript</u> is available. **Note:** If you need a photocopy of your return, you must use <u>Form 4506</u>.




What You Need

To register and use this service, you need:

- your <u>SSN</u>, date of birth, filing status and mailing address from latest tax return,
- access to your email account,
- your credit card number or account number from an auto loan, mortgage, home equity loan **or** home equity line of credit, and
- a mobile phone with your name on the account.

What You Get

- View, print or download your transcript
- Transcript types available online
- Username and password to return later



Get Transcript by Mail en Español

What You Need

To use this service, you need your:

- SSN or Individual Tax Identification Number (ITIN),
- date of birth, and
- mailing address from your latest tax return

What You Get

- Transcripts arrive in 5 to 10 calendar days at the address we have on file for you
- <u>Transcript types</u> available by mail

Visit our <u>frequently asked questions (FAQs)</u> for more information.

CAUTION: We never call or send email or text messages asking you to provide information or log in to obtain a transcript or update your profile. Visit <u>report phishing</u> for instructions if you are unsure about the authenticity of any "unsolicited" communication you receive, other than US mail, claiming to be from the IRS.